# Warranty, Copyright, Safety Notices

LIMITED WARRANTY. Polycom warrants to the end user ("Customer") that this product will be free from defects in workmanship and materials, under normal use and service, for one year from the date of purchase from Polycom or its authorized reseller.

Polycom's sole abligation under this express warranty shall be, at Polycom's option and expense, to repair the defactive product or part, deliver to Customer an equivalent product or part to replace the defactive item, or if neither of the two foregoing options are reasonably available, Polycom may, on its sole discretion, refund to Customer the purchase price paid for the defactive product. All products that are replaced will become the property of Polycom. Replacement products or parts may be new or reconditioned. Polycom warrants any replaced or repaired product or part for ninety (90) days from shipment, or the remainder of the initial warranty period, whichever is longer.

Products returned to Polycom must be sent prepaid and packaged appropriately for safe shipment, and it is recommended that they be insured or sent by a method that provides for tracking of the package. Responsibility for loss or damage does not transfer to Polycom until the returned item is received by Polycom. The repaired or replaced item will be shipped to Customer, at Polycom's expense, not later than thirty (30) days after Polycom receives the defective product, and Polycom will retain risk of loss or damage until the item is delivered to Customer.

EXCLUSIONS. Polycom will not be liable under this limited warranty if its testing and examination disclose that the alleged defect or malfunction in the product does not exist or results from:

•Failure to follow Polycom's installation, operation, or maintenance instructions. •Unauthorized product modification or alteration.

 Unauthorized use of common carrier communication services accessed through the product.

•Abuse, misuse, negligent acts or omissions of Customer and persons under Customer's control; or

 Acts of third parties, acts of God, accident, fire, lightening, power surges or outages, or other hazards.

WARRANTY EXCLUSIVE. IF A POLYCOM PRODUCT DOES NOT OPERATE AS WAR-RANTED ABOVE, CUSTOMER'S SOLE REMEDY FOR BREACH OF THAI WARRANTY SHALL BE REPAIR, REPLACEMENT, OR REFUND OF THE PURCHASE PRICE PAID, AT POLYCOM'S OPTION. TO THE FULL EXTENT ALLOWED BY LAW, THE FOREGOING WARRANTIES AND REMEDIES ARE EXCLUSIVE AND ARE IN LIEU OF ALL OTHER WARRANTIES, TERMS, OR CONDITIONS, EXPRESS OR IMPLED, EITHER IN FACT OR BY OPERATION OF LAW, STATUTORY OR OTHERWISE, INCLUDING WARRANTIES, TERMS, OR CONDITIONS OF APARTOCHAR OF APARTOCHAR PURPOSE, SATISFACTORY QUALITY,

COPYRIGHT. All rights reserved under International and pan-American Copyright Conventions. No part of the contents of this manual may be copied, reproduced, or transmitted in any form or by any means, or translated into another language or format, in whole or part, without written consent of Polycom, Inc. Polycom<sup>®</sup> and the loga design are registered trademarks and SoundPoint<sup>®</sup> is a trademark of Polycom, Inc. in the United States, and various countres.

SAFETY AND REGULATORY INFORMATION. This device complies with Part 15 of the FCC Rules. Operation is subject to the following two conditions: (1) This device may not cause harmful interference, and (2) This device must accept any interferences received, including interference that may cause undesired operation.

Note: This equipment has been tested and found to comply with the limits for a Class B digital device, pursuant to Part 15 of the FCC Rules. These limits are designed to provide reasonable protection against harmful interference when the equipment is operated in a commercial environment. This equipment generates, uses, and can radiate radio frequency energy and, if not installed and used in accordance with the instructions, may cause harmful interference to radio communications. Operation of this equipment in a residential area is likely to cause harmful interference in which case the user will be required to correct the interference at this own expense. The host SoundPoint® IP 601 phone has been marked with the CE mark. This mark indicates compliance with EEC directories 89/336/EEC and 73/23/EEC. A full copy of the Declaration of Conformity can be obtained from Polycom Ltd., 270 Bath Road, Slough, Berkshire, SLI 4DX, UK.

#### **Contact Information:**

Please contact your Polycom Authorized Reseller for assistance.

CORRESPONDENCE WITH DESCRIPTION, AND NON-INFRINGEMENT, ALL OF WHICH ARE EXPRESSLY DISCLAIMED. POLYCOM NETHER ASSUMES NOR AUTHORIZES ANY OTHER PERSON TO ASSUME FOR IT ANY OTHER LIABILITY IN CONNECTION WITH THE SALE, INSTALLATION, MAINTENANCE OR USE OF ITS PRODUCTS.

SERVICE AGREEMENTS. Please contact your Polycom Authorized Reseller for information about service agreements applicable to your product. LIMITATION OF LIABILITY. LIMITATION OF LIABILITY. TO THE FULL EXTENT AL-LOWED BY LAW, POLYCOM EXCLUDES FOR ITSELF AND ITS SUPPLIERS ANY LIABILITY, WHETHER BASED IN CONTRACT OR TORT (INCLUDING NEGLIGENCE). FOR INCIDEN-TAL, CONSEQUENTIAL, INDIRECT, SPECIAL, OR PUNITIVE DAMAGES OF ANY KIND, OR FOR LOSS OF REVENUE OR PROFITS, LOSS OF BUSINESS, LOSS OF INFORMATION OR DATA. OR OTHER FINANCIAL LOSS ARISING OUT OF OR IN CONNECTION WITH THE SALE, INSTALLATION, MAINTENANCE, USE, PERFORMANCE, FAILURE, OR INTER-RUPTION OF ITS PRODUCTS, EVEN IF POLYCOM OR ITS AUTHORIZED RESELLER HAS BEEN ADVISED OF THE POSSIBILITY OF SUCH DAMAGES, AND LIMITS ITS LIABILITY TO REPAIR. REPLACEMENT. OR REFUND OF THE PURCHASE PRICE PAID. AT POLYCOM'S OPTION. THIS DISCLAIMER OF LIABILITY FOR DAMAGES WILL NOT BE AFFECTED IF ANY REMEDY PROVIDED HEREIN SHALL FAIL OF ITS ESSENTIAL PURPOSE DISCLAIMER. Some countries, states, or provinces do not allow the exclusion or limitation of implied warranties or the limitation of incidental or consequential damages for certain products supplied to consumers, or the limitation of liability for personal injury, so the above limitations and exclusions may be limited in their application to you. When the implied warranties are not allowed to be excluded in their entirety, they will be limited to the duration of the applicable written warranty. This warranty gives you specific legal rights which may vary depending on local law. GOVERNING LAW. This Limited Warranty and Limitation of Liability shall be aoverned by the laws of the State of California, U.S.A., and by the laws of the United States, excluding their conflicts of laws principles. The United Nations Convention on Contracts for the International Sale of Goods is hereby excluded in its entirety from application to this Limited Warranty and Limitation of Liability. All rights reserved under International and Pan-American Copyright Conventions. No part of the contents of this manual may be copied, reproduced, or transmitted in any form or by any means, or translated into another language or format, in whole or part, without written consent from Polycom, Inc. Do not remove (or allow anybody else to remove) any product identification, copyright or other notices. Polycom, the Polycom logo design, and SoundPoint are trademarks of Polycom, Inc. in the U.S. and various other countries

Do not remove (or allow any third party to remove) any product identification, copyright or other notices.

The software contained within this product is protected by United States copyright laws and international treaty provisions. Polycom, Inc., retains title and ownership of all property rights with respect to the software within this product.

この装置は、情報処理装置等電波障害自主規制協議会(VCCI)の基準 に基づくタラスト情報技術設置です。ごの設計は、実施環境で使用すること を目的としていますが、この実践がラジオペラトビジョン支付職に近接して 使用されると、受信障害を引き起こすことがあります。 医検察明測になって正しい取り働いをして下さい。

In accordance with Part 15 of the FCC Rules, the user is cautioned that any changes or modifications not expressly approved by Polycom, Inc. could void the user's authority to operate the equipment.

Installation must be performed in accordance with all relevant national wiring rules. L'Installation doit être exécutée conformément à tous les règlements nationaux applicable au filage électrique.

The outlet to which this apparatus is connected must be installed near the equipment and must always be readily accessible.

La prise électrique à laquelle l'appareil est branché doit être installée près de l'équipement et doit toujours être facilement accessible. This (Cass [8] digital apparatus compies with Canadian ICES-003. Cet appareil numérique de la classe [8] sera conforme à la norme NMB-003 du Canada.

http://www.polycom.com

Polycom, Inc. 1565 Barber Lane, Milpitas, CA 95035 USA

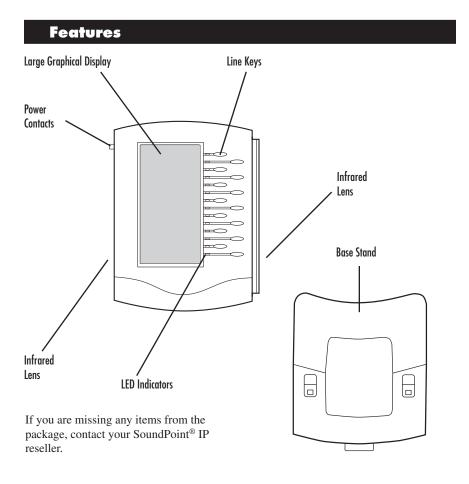


# SoundPoint® IP Expansion Module Quick Start Guide

Thank you for choosing the SoundPoint<sup>®</sup> IP Expansion Module, a 14-line console that expands the potential of call handling when used with the SoundPoint<sup>®</sup> IP 601 phone. Up to three Expansion Modules can be cascaded to a single host phone, increasing the total number of buttons to 48 for intensive business IP telephony users.

Each of the 14 keys on the Expansion Module feature individual dual-color LED indicators, allowing easy recognition of line or call state. Keys may be programmed for speed dials, lines or directory numbers (DN).

Installation and configuration of the SoundPoint<sup>®</sup> IP Expansion Module is easy, since both power and signaling are taken from the host SoundPoint<sup>®</sup> IP 601 phone upon connection. No extra wires or power supplies are required to operate the Expansion Module.

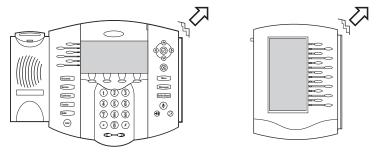


SoundPoint<sup>®</sup> IP Expansion Module Quick Start Guide www.InternetVoipPhone.co.uk | sales@internetvoipphone.co.uk | 0800 088 4846

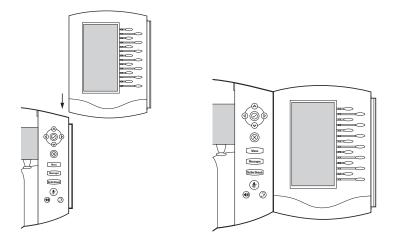
### Installation



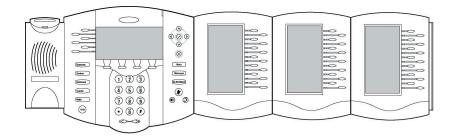
Remove the rubber plug that ships with the unit from the SoundPoint<sup>®</sup> IP 601 phone or from the Expansion Module.



(2) Align the Expansion Module at the top of the groove lines on the SoundPoint<sup>®</sup> IP 601 phone and slide unit downwards until unit clicks into position. Connect the Base Stand for each Module.




(3) To connect up to three Expansion Modules together, repeat steps  $\bigcirc$  and  $\bigodot$ .



SoundPoint<sup>®</sup> IP Expansion Module Quick Start Guide

www.InternetVoipPhone.co.uk | sales@internetvoipphone.co.uk | 0800 088 4846

#### Startup



Power is automatically transferred from the host SoundPoint<sup>®</sup> IP 601 phone to Expansion Module(s) upon connection. Units may be plugged and unplugged (hotswapped) at any time to a live SoundPoint<sup>®</sup> IP 601 host phone.

The welcome logo will appear on the display as soon as each Expansion Module is detected. After a brief period, this will disappear and the Expansion Module can be configured for lines, speed dials or Directory Numbers as desired. (Example shown at left.)

Check with your system administrator if any errors appear during the configuration process or if a specific configuration is required for your application.

For further instructions on how to use your new SoundPoint<sup>®</sup> IP Expansion Module for line or speed dial capability, please consult the *User Guide SoundPoint*<sup>®</sup> *IP 601 for SIP*.